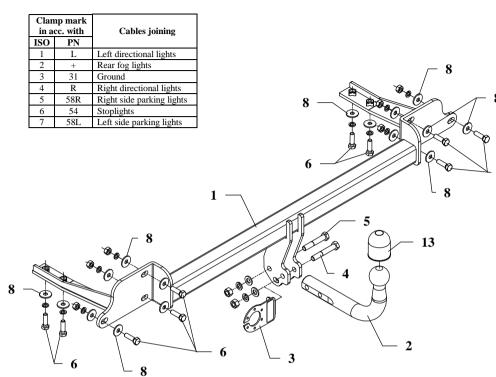
FITTING INSTRUCTION



This towbar is designed to assembly in following car: MAZDA 323 produced since 09.1998 till 12.2001, catalogue no. M46 and is prepared to tow trailers max total weight 1600 kg and max vertical load 75 kg.

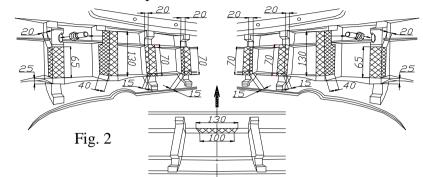
From manufacturer

Thank you for buying our product. Their reliability has been confirmed in many tests. Reliability of towbar depends also on correct assembly and correct exploitation. For this reasons we kindly ask to read carefully this instruction and apply to hints.

The towbar should be install in points described by a car producer.

The instruction of the assembly

1. Disassemble the rear bumper.



- 2. Cut out inside fragments of the bumper according to figure 2.
- 3. Put main bar of the towbar (pos. 1) into chassis members and fix by bolts M10x35mm (pos. 6), use big washers (pos. 8).
- 4. Reassemble the bumper.
- 5. Fix tow-ball (pos. 2) and socket plate (pos. 3) using bolts M12x75mm (pos. 4) and M12x70mm (pos. 5) from accessories.
- 6. Tighten all bolts according to the torque shown in the table.
- 7. Connect electric wires of 7-poles socket according to the instruction of the car. (Recommend to make at authorized service station)
- 8. Complete paint layer damaged during installation.

| Torque settings for nuts and bolts (8,8): | | | |
|---|---------------------|---------------------|--|
| M6 - 11 Nm | M8 - 25 Nm | M10 - 5 0 Nm | |
| M12 - 87 Nm | M14 - 138 Nm | M16 - 210 Nm | |

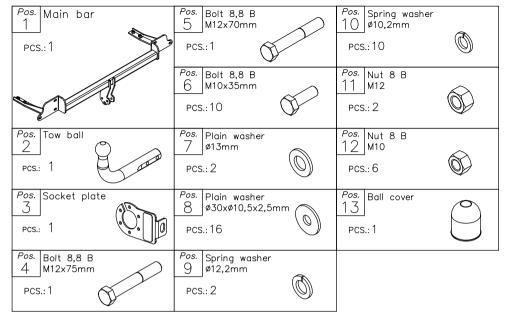
NOTE

After install the towbar you should get adequate note in registration book (at authorised service station). The car should be equipped with:

- Indicators
- Tow mirrors

After 1000km of exploitation check all bolts and nuts. The ball of towbar must be always kept clear and conserve with a grease.

Towbar accessories:





PPUH AUTO-HAK Sp.J.

Produkcja Zaczepów Kulowych Henryk & Zbigniew Nejman 76-200 SŁUPSK ul. Słoneczna 16K tel/fax (059) 8-414-414; 8-414-413 E-mail: office@autohak.com.pl www. autohak.com.pl

Towing hitch (without electrical set)

| Class: A50-X | Cat. no. | M46 | |
|---------------------|--------------|---------|--|
| Designed for: | | | |
| Manufacturer: MAZDA | | | |
| Model: 323 | | | |
| produced since | 09.1998 till | 12.2001 | |

Technical data: D-value: 8,2 kg maximum trailer weight: 1600 kg maximum vertical cup load: 75 kg

Approval number acc. to regulations EKG/ONZ 55.01: E20-55R-01 1790

Foreword

This towing hitch is designed according to rules of safety traffic regulations. The towing hitch is a safety component and can be install only by qualified personnel. Any alteration or conversion of the towing hitch is prohibited and would lead to cancellation of design certification. Remove insulating compound and underseal from vehicle (if present) in the areas of the matting surfaces of the towing hitch.

The vehicle manufacturer's specifications regarding trailer load and max. vertical cup mass are decisive for driving whereat values for the towing hitch cannot be exceeded.

D-value formula:

$$\frac{\text{Max trailer weight [kg]}}{\text{Max trailer weight [kg]}} \times \frac{\text{Max vehicle weight [kg]}}{\text{Max trailer weight [kg]}} \times \frac{9,81}{1000} = D [kN]$$